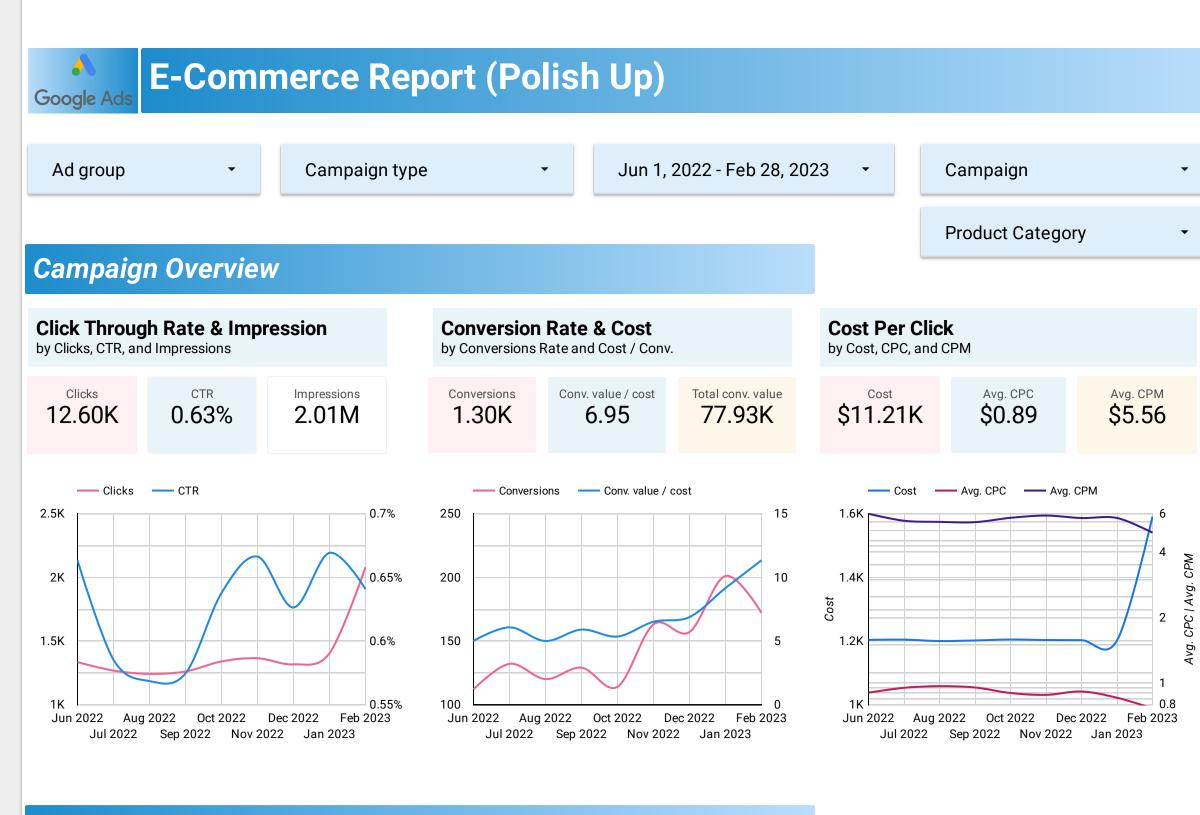
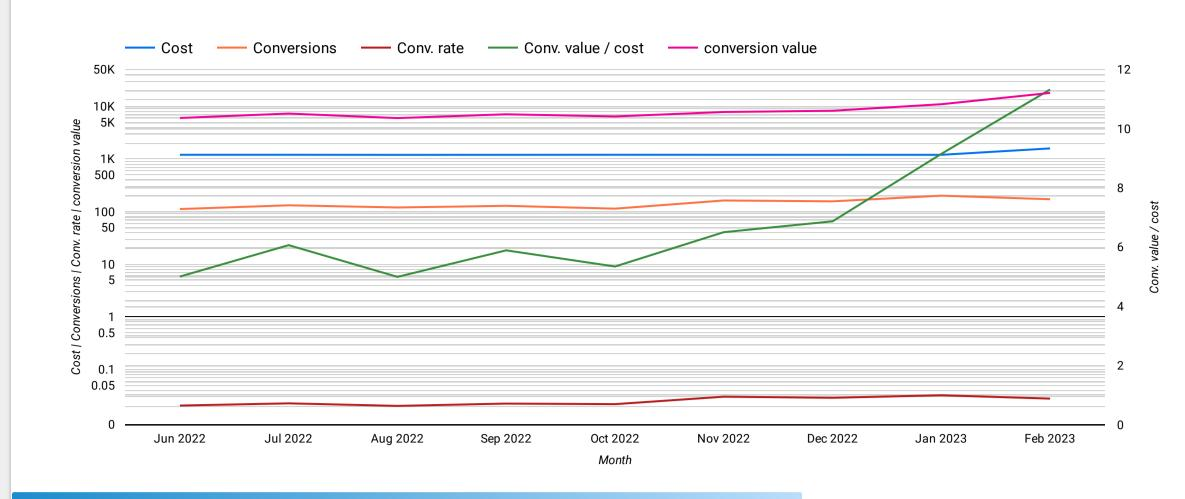
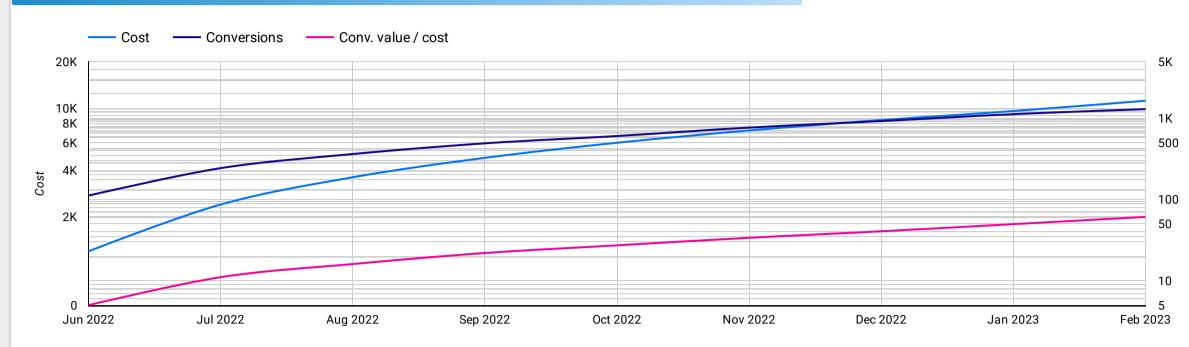
/ Edit



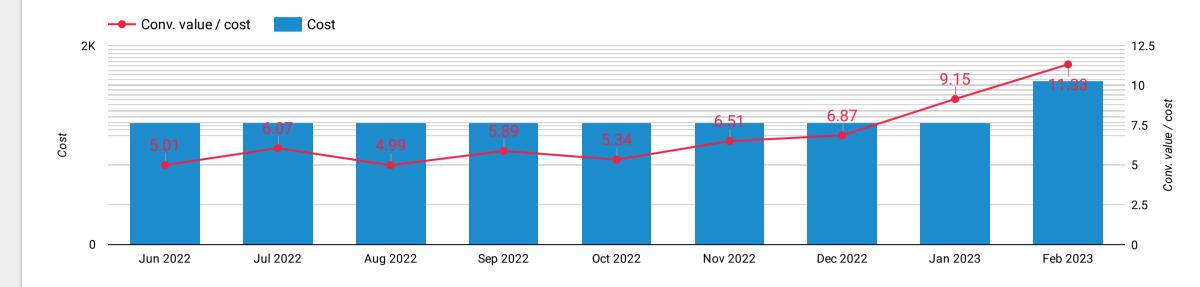
Comprehensive Monthly Analysis



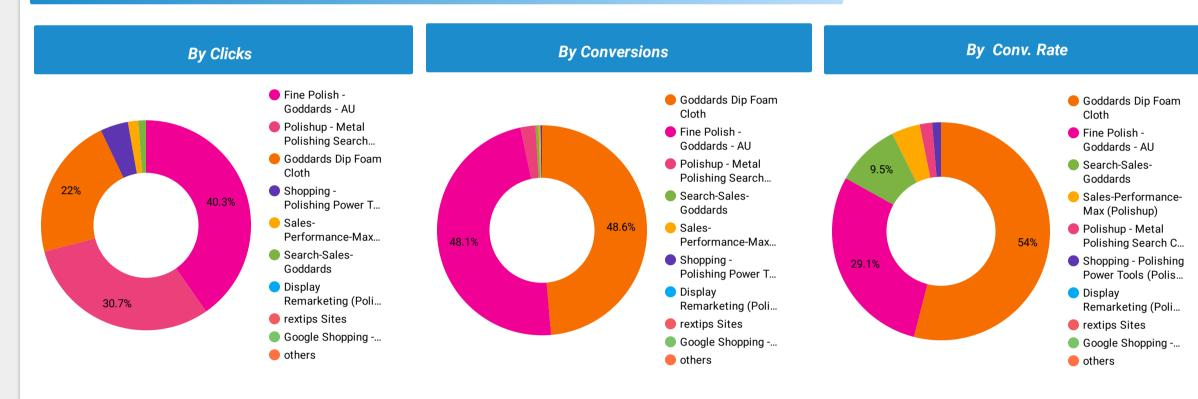
Commulative Conversion Over Time



Cost and Return on Ads Spend (ROAS) by Month

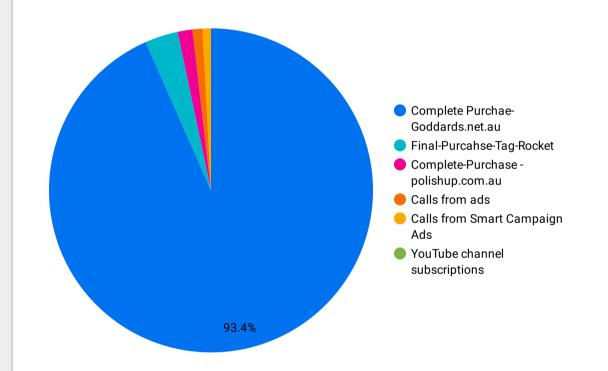


Top Campaigns by clicks, conversions, and conv rate.



	Campaign	Impressions	Clicks 0 ·	CTR	Avg. CPC	Conversions 0	Conv. rate	Cost	Cost / conv.
1.	Fine Polish - Goddards - AU	69.8K	5,080	7.28%	\$1.06	625	12.3%	\$5.38K	\$8.61
2.	Polishup - Metal Polishing Search Campaign - Australia - Kook Managed	154.7K	3,864	2.5%	\$0.42	30	0.78%	\$1.64K	\$54.56
3.	Goddards Dip Foam Cloth	21.3K	2,768	13%	\$0.86	632	22.83%	\$2.37K	\$3.75
4.	Shopping - Polishing Power Tools (Polishup))	93.9K	540	0.57%	\$0.46	3	0.56%	\$248.8	\$82.93
5.	Sales-Performance- Max (Polishup)	28.8K	202	0.7%	\$0.69	4	1.79%	\$139.09	\$34.77

Conversions Actions

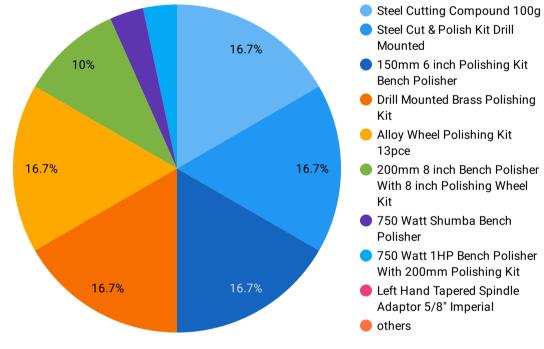


	Conversion Type Name	Conversions •	Total conv. value
1.	Complete Purchae- Goddards.net.au	1,214	67,345.31
2.	Final-Purcahse-Tag-Rocket	43	4,231.31
3.	Complete-Purchase - polishup.com.au	19	6,342
4.	Calls from ads	13	13
5.	Calls from Smart Campaign Ads	11	0
6.	YouTube channel subscriptions	0	0

	Ad group	Impressions	Clicks 🕕 🔹	CTR	Avg. CPC	Conversion	Conv. rate	Cost	Cost / conv.	conv. value	ROAS
1	Goddard's \$7	9.3K	1,175	12.68%	\$1.11	169	14.38%	\$1.31K	\$7.75	9K	6.9
2	Metal Polishing	71.6K	1,119	1.56%	\$0.41	7	0.63%	\$463.6	\$66.23	557.1	0.4
3	Silver Dip - Ge	18.3K	1,055	5.77%	\$1.22	115	10.9%	\$1.29K	\$11.19	5.9K	4.6
4	Goddards Silv	15.7K	1,021	6.49%	\$1.13	144	14.1%	\$1.15K	\$7.99	8.3K	7.3
5	Polishing Mac	42.5K	949	2.23%	\$0.44	8	0.84%	\$421.1	\$52.64	540.8	1.3
6	Goddard's Res	3.5K	696	19.97%	\$0.84	84	12.07%	\$583.23	\$6.94	3.9K	6.8
7	Silver & Metal	10.6K	470	4.42%	\$0.9	36	7.66%	\$424.97	\$11.8	1.7K	4
8	Buffing Wheel	15.2K	388	2.56%	\$0.42	2	0.52%	\$163.22	\$81.61	251.1	1.1
9	Polishing Acc	22.9K	290	1.27%	\$0.44	2	0.69%	\$127.68	\$63.84	77.4	0.6
1	Buffing Wheel	8.3K	289	3.47%	\$0.41	3	1.04%	\$118.26	\$39.42	109.9	0.9

Top Product Categories

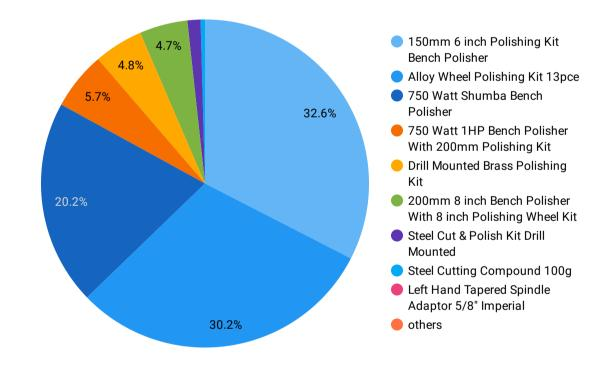
By Conversions



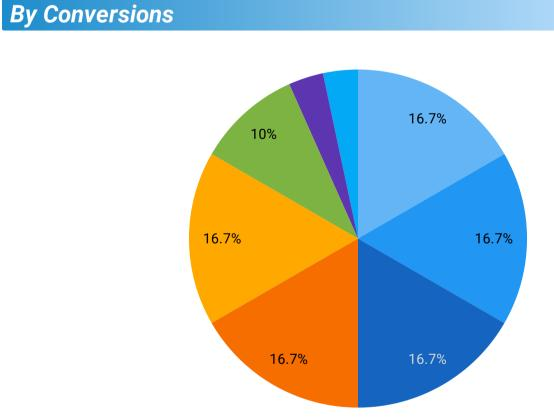
Steel Cut & Polish Kit Drill Mounted 150mm 6 inch Polishing Kit Bench Polisher

- Drill Mounted Brass Polishing Kit
- Alloy Wheel Polishing Kit 13pce
- 200mm 8 inch Bench Polisher With 8 inch Polishing Wheel Kit
- 750 Watt Shumba Bench Polisher
- 750 Watt 1HP Bench Polisher With 200mm Polishing Kit
- Left Hand Tapered Spindle Adaptor 5/8" Imperial
- others

By Conv. Value/Cost



Top 10 Performing Product



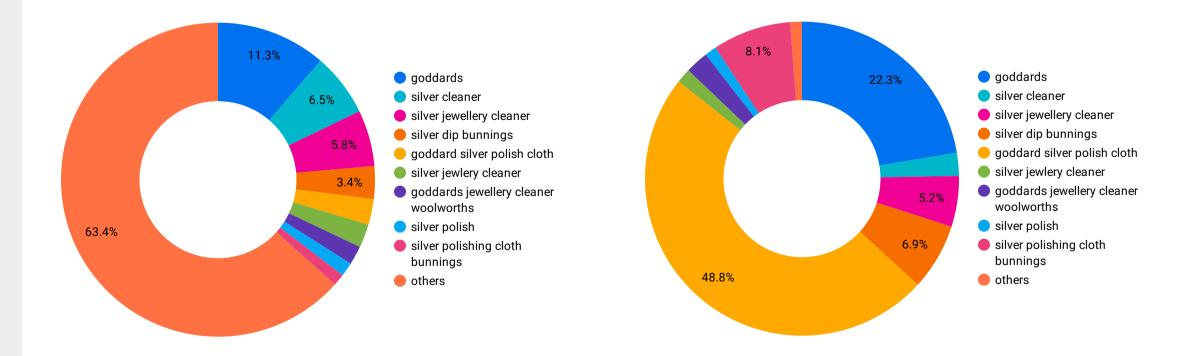
Steel Cutting Compound 100g

- Steel Cut & Polish Kit Drill Mounted
- 150mm 6 inch Polishing Kit Bench Polisher
- Drill Mounted Brass Polishing Kit
- Alloy Wheel Polishing Kit 13pce
- 200mm 8 inch Bench Polisher With 8 inch Polishing Wheel Kit
- 750 Watt Shumba Bench Polisher
- 750 Watt 1HP Bench Polisher With 200mm Polishing Kit
- Left Hand Tapered Spindle Adaptor 5/8" Imperial
- others

	Product Title	Impressi	Clicks •	CTR	Avg. CPC	Conversions	Conv. rate	Cost	Cost / co	All conv	Conv. val / co
1.	150mm 6 inch Polishing Kit Bench P	8.3K	75	0.9%	\$0.47	1	1.33%	\$35.36	\$35.36	\$237	6.7
2.	Alloy Wheel Polishing Kit 13pce	5.8K	75	1.28%	\$0.44	1	1.33%	\$32.83	\$32.83	\$252.55	3.9
3.	150mm Bench Grinder Polisher Steel	8.8K	60	0.68%	\$0.46	0	0%	\$27.71	\$0	\$577.45	0
4.	Finishing Polishing Compound Kit S	3.3K	39	1.19%	\$0.47	0	0%	\$18.51	\$0	\$0	0
5.	Colour Stitch Polishing Wheel 10 inch	3.7K	35	0.94%	\$0.48	0	0%	\$16.68	\$0	\$0	0
6.	Barrel Polisher 150mm 1500watt	3.4K	32	0.94%	\$0.8	0	0%	\$25.58	\$0	\$0	0
7.	Steel & Stainless Steel Scratch Repair	2.9K	26	0.91%	\$0.57	0	0%	\$14.79	\$0	\$0	0
8.	Polisher Jumbo Polishing Buffing Kit	2.5K	18	0.72%	\$0.63	0	0%	\$11.33	\$0	\$0	0
9.	Alloy & Chrome Polishing & Maintena	2.4K	16	0.67%	\$0.54	0	0%	\$8.71	\$0	\$0	0
10.	180mm Dual Action Orbital Polisher	3.6K	15	0.42%	\$0.88	0	0%	\$13.15	\$0	\$0	0

By Conversions

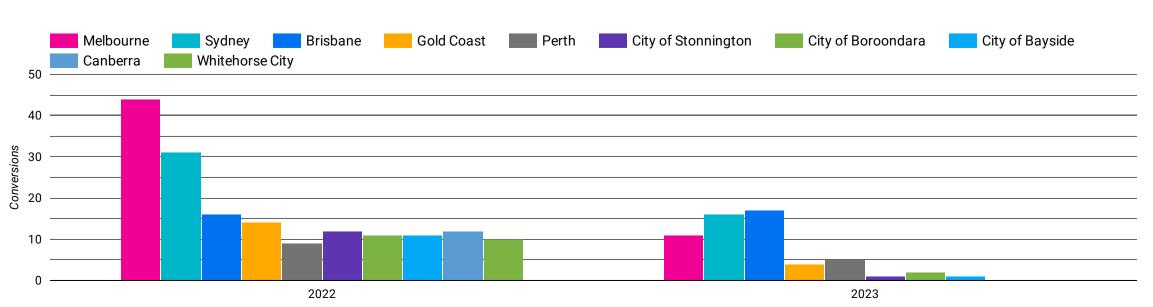
By Conv. Value/Cost and Conversions



Top Search Keywords

	Search term	Impressions	Clicks 0	CTR	Avg. CPC	Conversions	Conv. rate	Cost	Conv. value / c
1.	silver cleaner	3.2K	190	5.92%	\$1.22	27	14.21%	\$231.18	6.51
2.	goddards	632	185	29.27%	\$0.32	47	25.41%	\$58.98	61.08
3.	silver dip bunnings	509	81	15.91%	\$0.55	14	17.28%	\$44.84	18.73
4.	silver jewlery clea	1.1K	81	7.44%	\$1.41	10	12.35%	\$113.85	4.13
5.	silver polish	1.5K	73	4.97%	\$1.4	6	8.22%	\$102.21	3.33
6.	goddards jeweller	267	66	24.72%	\$0.98	8	12.12%	\$64.71	6.5
7.	jewellery cleaner	1.6K	64	3.96%	\$1.37	1	1.56%	\$87.76	0.53
8.	silver jewellery cle	975	51	5.23%	\$1.46	24	47.06%	\$74.56	14.28
9.	goddards silver p	190	51	26.84%	\$0.8	4	7.84%	\$40.77	4.01
1	hagerty silver foam	542	50	9.23%	\$1.21	4	8%	\$60.36	3.55

Performing Cities by conversions



month wise

	City	Impressions	Clicks 0	CTR	Avg. CPC	Conversions 🧿 🔹	Total conv. v	Cost / conv.	Cost	Conv. value / co
1.	Brisbane	138,498	714	0.52%	\$0.85	33	2,042.73	\$18.47	\$609.57	3.35
2.	Sydney	163,383	621	0.38%	\$1.05	47	2,576.7	\$13.86	\$651.57	3.95
3.	Melbourne	107,276	503	0.47%	\$0.92	55	3,346.45	\$8.37	\$460.45	7.27
4.	Gold Coast	24,151	244	1.01%	\$0.82	18	833.35	\$11.13	\$200.4	4.16
5.	Perth	35,809	205	0.57%	\$0.75	14	854.44	\$11.02	\$154.22	5.54
6.	Adelaide	25,795	175	0.68%	\$0.84	6	146.15	\$24.46	\$146.75	1
7.	Northern Beaches Cou	9,333	139	1.49%	\$1.27	9	707.4	\$19.61	\$176.46	4.01
8.	Central Coast	15,162	134	0.88%	\$0.85	9	318.75	\$12.6	\$113.37	2.81
9.	Canberra	21,437	130	0.61%	\$1.11	12	475.05	\$12.04	\$144.44	3.29
10.	City of Sydney	13,329	97	0.73%	\$1.12	9	263.5	\$12.05	\$108.41	2.43